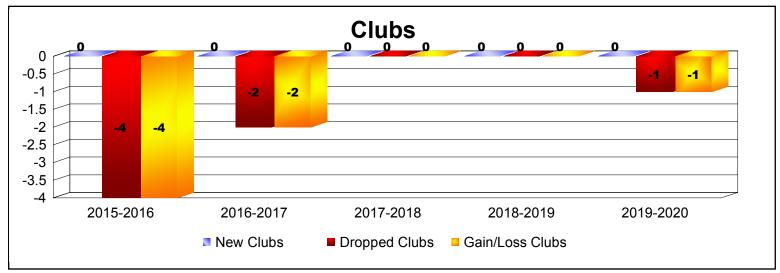
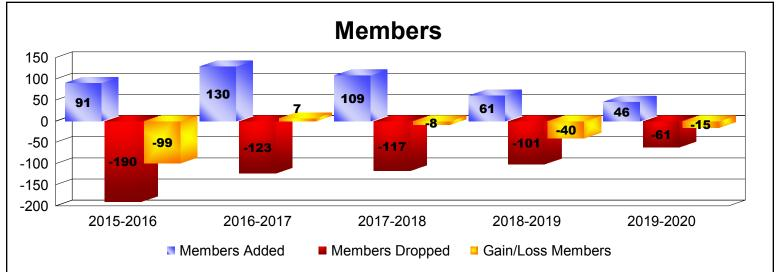
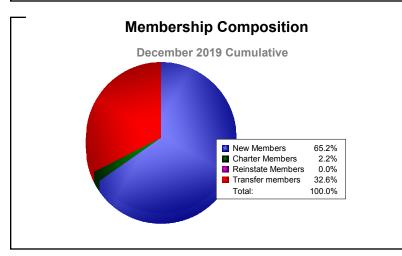
District 19 B

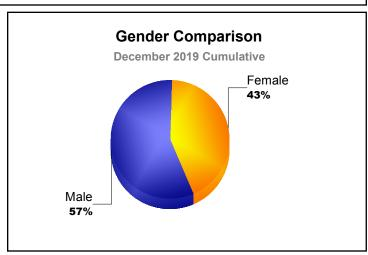
As of December 2019 Cumulative

Year	New Clubs	Dropped Clubs	Gain/ Loss Clubs	New Members	Charter Members	Reinstate Members	Transfer Members	Total Member Added	Total Members Dropped	Gain/ Loss Members
2015-2016	0	-4	-4	72	0	4	15	91	-190	-99
2016-2017	0	-2	-2	109	1	4	16	130	-123	7
2017-2018	0	0	0	99	1	5	4	109	-117	-8
2018-2019	0	0	0	52	0	4	5	61	-101	-40
2019-2020	0	-1	-1	30	1	0	15	46	-61	-15
Average	0	-1	-1	72	1	3	11	87	-118	-31









MBR0065 Page 1 of 1 1/6/2020 4:35:30AM